Hard and Easy Instances of L-Tromino Tilings[☆]

Javier T. Akagi^a, Carlos F. Gaona^a, Fabricio Mendoza^a, Manjil P. Saikia^{b,1,2}, Marcos Villagra^{a,3,*}

^aNIDTEC, Universidad Nacional de Asunción, Campus Universitario, San Lorenzo C.P. 2619, Paraguay ^bFakultät für Mathematik, Universität Wien, Oskar-Morgenstern-Platz 1, 1090 Vienna, Austria

Abstract

We study tilings of regions in the square lattice with L-shaped trominoes. Deciding the existence of a tiling with L-trominoes for an arbitrary region in general is NP-complete, nonetheless, we identify restrictions to the problem where it either remains NP-complete or has a polynomial time algorithm. First, we characterize the possibility of when an Aztec rectangle and an Aztec diamond has an L-tromino tiling. Then, we study tilings of arbitrary regions where only 180° rotations of L-trominoes are available. For this particular case we show that deciding the existence of a tiling remains NP-complete; yet, if a region does not contains certain so-called "forbidden polyominoes" as sub-regions, then there exists a polynomial time algorithm for deciding a tiling.

Keywords: polyomino tilings, tromino, efficient tilings, NP-completeness, Aztec rectangle, Aztec diamond, claw-free graphs 2010 MSC: 68U05, 68Q25, 05B45, 52C20

1. Introduction

1.1. Background

A packing puzzle is a solitary game where a player tries to find a way to cover a given shape using polyominoes, where a polyomino is a set of squares joined together by their edges. The computational complexity of packing puzzles was studied by Demaine and Demaine [4] and they showed that tiling a shape or region using polyominoes is NP-complete.

 ‡ An extended abstract of this paper appeared in the Proceedings of WALCOM 2019 [1]. *Corresponding author

manjil.saikia@univie.ac.at (Manjil P. Saikia), mvillagra@pol.una.py (Marcos Villagra)

²Current Address: School of Mathematics, Cardiff University, Cardiff, CF24 4AG, UK.

³Supported by Conacyt research grant PINV15-208.

Preprint submitted to Theoretical Computer Science

Email addresses: akagi.tada@gmail.com (Javier T. Akagi), manjil@gonitsora.com,

URL: https://manjilsaikia.in/ (Manjil P. Saikia), http://www.cc.pol.una.py/~mvillagra (Marcos Villagra)

¹Supported by the Austrian Science Foundation FWF, START grant Y463 and SFB grant F50.

In this paper we study tilings of regions in the square lattice with L-shaped trominoes (a polyomino of three cells) called an *L-Tromino* or simply *tromino* in this work. A cell in \mathbb{Z}^2 is a subset $[a, a + 1] \times [b, b + 1]$ and a region is any finite union of connected cells. At our disposal we have an infinite number of trominoes and would like to know if a given region can be covered or tiled with trominoes.

The problem of tiling with trominoes was first studied by Conway and Lagarias [3] who presented an algebraic necessary condition for a region in order to have a tiling. Moore and Robson [9] showed that deciding if a region can be covered with trominoes is NP-complete. Later Horiyama *et al.* [6] presented another proof of NP-completeness by constructing an one-one reduction which implies that counting the number of tilings with trominoes is #P-complete. Counting the number of tilings with L-trominoes was also studied by Chin *et al.* [2] using generating functions.

1.2. Contributions

In this paper we aim at identifying instances of the tiling problem with trominoes that either have efficient algorithms or remain NP-complete. As a further generalization of the problem, we also consider regions with "defects" or holes, that is, we want to know if there is a tiling with trominoes without covering the defects. First we study the Aztec rectangle (and hence, also an Aztec diamond) [5, 11] and show that any Aztec rectangle of side lengths a, b can be covered with trominoes if and only if $a(b+1) + b(a+1) \equiv 0 \pmod{3}$ (Theorem 3), which implies the existence of a polynomial time algorithm for finding a tiling in an Aztec rectangle. Then we show that for the cases when $a(b+1) + b(a+1) \equiv 0 \pmod{3}$ does not hold, if an Aztec Rectangle has exactly one defect, then it can be covered with trominoes (Theorem 10). In general, however, deciding the tiling of an Aztec diamond with an unknown number of defects is NP-complete (Theorem 13).

In the second part of this paper we study a restricted case of the tiling problem where we only have 180° rotations of the trominoes available. Here we show that the problem remains NP-complete (Theorem 15) by slightly modifying the one-one reduction from the 1in-3 Graph Orientation Problem of Horiyama *et al.* [6], whereas any Aztec rectangle has no tiling at all (Theorem 17). Nevertheless, we show that if a region does not contain any of the so-called "forbidden polyominoes" identified in this work, then that region has an efficient algorithm for deciding a tiling (Theorem 19). This latter result is proved by constructing a planar dual graph of the region, called an intersection graph, and identifying independent sets of certain size. If the intersection graph has a claw, then that claw will correspond to a forbidden polyomino; if the graph is claw-free, however, we can use well-known efficient algorithms for finding independent sets, and hence, a tiling for the region.

In Section 5 we study a relation between L-Trominoes and I-Trominoes (a tromino with the shape of an I). We introduce a technique for decomposing a region in simple parts that yields an efficient algorithm for finding L-Tromino covers. This tiling technique is a modification of the proof of Theorem 17 for tiling the Horiyama *et al.* [6] gadgets with I-Trominoes to tiling general regions with L-Trominoes. Finally, we close this paper with a simple lower bound on the number of tromino tilings of an Aztec diamond.

2. Preliminaries

In this work we will use \mathbb{Z} to denote the set of integers and [a, b] to denote the discrete interval $\{a, a + 1, \ldots, b\}$. A region R is a finite union of cells, such that the interior is connected. If a cell is the set of points $[a, a + 1] \times [b, b + 1]$, we label such a cell by (a, b)which we refer to as the *cell's coordinate*. Two cells are adjacent if the Manhattan distance, i.e., the L_1 -norm, of their coordinates is 1; thus, two cells in diagonal to each other are not adjacent.

A *tromino* is a polyomino of 3 cells. In general, there are two types of trominoes, the L-tromino and the I-tromino. An L-tromino is a polyomino of 3 cells with an L shape. An I-tromino is a polyomino of 3 straight cells with the form of an I. In this work we will mostly be dealing with L-Trominos and we will refer to them simply as trominoes; I-trominoes will appear later but we will make sure to clarify which type of tromino we are referring to.

A *defect* is a cell that is "marked" in the sense that no tromino can be placed on top of that cell. A *cover* or *tiling* of a region R is a set of trominoes covering all cells of R that are not defects with no overlapping and each tromino is packed inside R. The *size* of a cover is the number of tiles in it.

Definition 1. TROMINO is the following problem:

INPUT : a region R with defects.

OUTPUT : "yes" if R has a cover and "no" otherwise.

Moore and Robson [9] proved that TROMINO is NP-complete and Horiyama *et al.* [6] proved that #TROMINO, the counting version of TROMINO, is #P-complete.

In this work we will also consider tilings where only trominoes with 180° rotations are used. More precisely, given a region R we want to find a cover where all trominoes are *right-oriented* as in Figure 1(a) or *left-oriented* as in Figure 1(b). We will refer to trominoes where only their 180° rotations are considered as 180-trominoes. A 180-cover of R is a cover with 180-trominoes.



Figure 1: The 180-TROMINO problem either takes trominoes from the left figure or the right figure.

Definition 2. 180-TROMINO is the following problem:

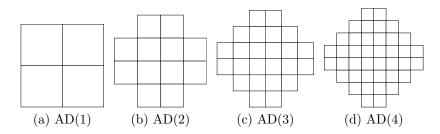
3. Tiling of the Aztec Rectangle

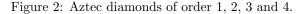
The Aztec diamond of order n, denoted AD(n), is the union of lattice squares $[a, a + 1] \times [b, b + 1]$, with $a, b \in \mathbb{Z}$, that lie completely inside the square $\{(x, y) \mid |x| + |y| \le n + 1\}$. Figure 2 shows the first four Aztec diamonds. Tilings of the Aztec diamond with dominoes was initiated by Elkies *et al.* [5], which gave impetus to a lot of current work in this area.

The concept of an Aztec diamond can be very easily extended to that of an Aztec rectangle. We denote by $\mathcal{AR}_{a,b}$ the Aztec rectangle which has a unit squares on the southwestern side and b unit squares on the northwestern side; in the case when a = b = n we get an Aztec diamond of order n—in view of this, all results about Aztec rectangles stated in this paper can also be stated for Aztec diamonds, and therefore, we do not mention all such results as corollaries.

When dealing with Aztec rectangles, with no loss of generality, we always assume that a < b. As an example Figure 3 shows $\mathcal{AR}_{4,10}$. Domino tilings of Aztec rectangles have been studied by various mathematicians starting with Mills *et. al.* [7].

In the following subsections we study tilings of the Aztec rectangle using trominoes with and without defects, and then specialize them to Aztec diamonds.





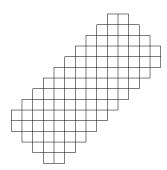


Figure 3: Aztec rectangle $\mathcal{AR}_{4,10}$.

3.1. Tilings with No Defects

For any Aztec rectangle $\mathcal{AR}_{a,b}$ with no defects, we can completely understand when there is a tiling. The following theorem gives a characterization.

Theorem 3. $\mathcal{AR}_{a,b}$ has a cover if and only if $a(b+1) + b(a+1) \equiv 0 \pmod{3}$.

As a corollary, we get the following for the Aztec diamond.

Corollary 4. AD(n) has a cover if and only if $n(n+1) \equiv 0 \pmod{3}$.

Proof. Put a = b = n in Theorem 3.

To prove Theorem 3, first we present tilings of particular cases of the Aztec rectangle in Lemmas 6 and 7. The following lemma is trivial.

Lemma 5. An Aztec rectangle, $\mathcal{AR}_{a,b}$ contains a(b+1) + b(a+1) unit squares. Further, specializing a = b = n we get that an Aztec diamond of order n contains 2n(n+1) unit squares.

Define a *stair* as a polyomino made-up only of trominoes with their 180° rotations connected as in Figure 4(a). The same stair can be rotated 90° to obtain another stair. A *k-stair* is a co-joined set of *k* stairs, where a stair is joined to another stair by matching their extremes; for example, in Figure 4(b) we can see two stairs where the lowest extreme of the upper stair is matched with the upper extreme of the lower stair. This idea is easily extended to a set of *k* stairs thus giving a *k*-stair as in Figure 4(c). A *k*-stair can also be rotated 90° to obtain another *k*-stair. The *height of a k-stair* is the number of steps in it. It is easy to see that the height of a *k*-stair is 3k + 2. In addition, a single tromino would be a 0-stair.

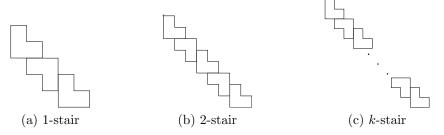


Figure 4: A stair also includes all 90° rotations.

Lemma 6. If $3 \mid a, b$ and $\mathcal{AR}_{a,b}$ has a cover, then $\mathcal{AR}_{a+2,b+2}$ has a cover.

Proof. If a, b are multiples of 3, then an a/3-stair and an b/3-stair can be used to tile around $\mathcal{AR}_{a,b}$ along the shorter and longer sides respectively, using the pattern of Figure 5(a). This tiling increments the order of the Aztec rectangle by 2, thus obtaining a tiling for $\mathcal{AR}_{a+2,b+2}$.

Lemma 7. If $3 \mid a+1, b+1$ and $\mathcal{AR}_{a,b}$ has a cover, then $\mathcal{AR}_{a+4,b+4}$ has a cover.

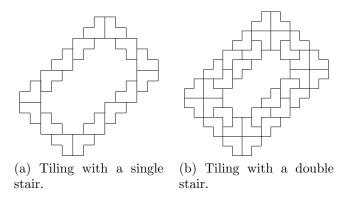


Figure 5: Tilings of Lemmas 6 and 7.

Proof. To find a tiling for $\mathcal{AR}_{a+4,b+4}$ we use four copies of AD(2) added to the four corners of $\mathcal{AR}_{a,b}$. Then, to complete the tiling, we use two (a-2)/3 and (b-2)/3-stairs one on top of each other along the shorter and longer sides respectively, to complete the border. The entire construction follows the pattern of Figure 5(b). This tiling increments the order of the Aztec rectangle by 4, thus obtaining a tiling for $\mathcal{AR}_{a+4,b+4}$.

Now, let us prove Theorem 3.

Proof of Theorem 3. The values for which $a(b+1)+b(a+1) \equiv 0 \pmod{3}$ holds are a, b = 3kand a, b = 3k - 1 for some $k \in \mathbb{Z}$.

Thus, the statement is equivalent to saying that for all positive integers k there is a tiling of $\mathcal{AR}_{a,b}$ where $3 \mid a, b$ or $3 \mid a + 1, b + 1$ and that there are no tilings for $\mathcal{AR}_{a,b}$ when $3 \mid a + 2, b + 2$.

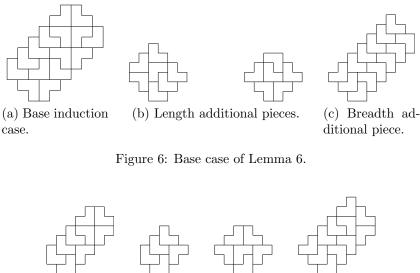
We show the second part now, which is easy since if we have $\mathcal{AR}_{a,b}$ with a, b of the form 3k + 2, then the number of lattice squares inside $\mathcal{AR}_{a,b}$ is not divisible by 3 and hence we cannot tile this region with trominoes.

We come to the first cases now. Using Lemmas 6 and 7, this part is clear if we can show the base induction case to be true.

The base case of Lemma 6 is shown in Figure 6(a), which is $\mathcal{AR}_{3,6}$. Once we have a tiling of $\mathcal{AR}_{3,6}$, we can use Lemma 6 to create a tiling of an Aztec rectangle whose sides are increased by 2. We can also increase $\mathcal{AR}_{3,6}$ by using the additional pieces shown in Figure 6(b,c) using them in combinations with any case of Aztec rectangle satisfying the properties of Lemma 6 to increase either the longer or the shorter sides, and if all three additional pieces are used then we can increase both sides of $\mathcal{AR}_{a,b}$.

Similarly, the base case of Lemma 7 is shown in Figure 7(a), which is $\mathcal{AR}_{2,5}$. Once we have a tiling of $\mathcal{AR}_{2,5}$, we can use Lemma 7 to create a tiling of an Aztec rectangle whose sides are increased by 4. We can also increase $\mathcal{AR}_{a,b}$ by using the additional pieces shown in Figure 7(b,c,d) using them in combinations with any case of Aztec rectangle satisfying the properties of Lemma 7 to increase either the longer or the shorter sides, and if all three additional pieces are used then we can increase both sides of $\mathcal{AR}_{a,b}$.

Page 6



(a) Base in- (b) (c) Length (d) Breadth duction case. Length additional additional additional piece. piece. piece.

Figure 7: Base case of Lemma 7.

An $O(b^2)$ time algorithm is immediately obtained from the proof of Theorem 3.

Theorem 8. A tromino cover for $\mathcal{AR}_{a,b}$ can be found in time $O(b^2)$.

Proof. Given $a, b \in \mathbb{N}$, the following procedure called ARTiling(a, b) finds a tiling for $\mathcal{AR}_{a,b}$.

- 1. If a = 2, b = 5 or a = 3, b = 6, return the tiling of Figure 7(a) or Figure 6(b), respectively.
- 2. If $a(b+1) + b(a+1) \not\equiv 0 \pmod{3}$, then return "there is no tiling".
- 3. If a, b are multiples of 3, then
 - (a) $R \leftarrow \operatorname{ARTiling}(a-2, b-2);$
 - (b) fill the borders of R using the pattern of Figure 6.
- 4. If a + 1, b + 1 is a multiple of 3, then
 - (a) $R \leftarrow \operatorname{ARTiling}(a-4, b-4);$
 - (b) fill the borders of R using the pattern of Figure 7.
- 5. Return R.

Steps 2 and 3 are done in time $O(\log b)$ and steps 3b and 4b can be done in time O(b), thus, giving a total time complexity of $O(b^2)$. The correctness follows from Lemmas 6 and 7. \Box

Corollary 9. A tromino cover for AD(n) can be found in time $O(n^2)$.

L-Tromino Tilings

3.2. Tiling with Defects

From Theorem 3 we know that for any positive integers a, b, the Aztec rectangles with no defects $\mathcal{AR}_{a,b}$ such that 3 divides a, b or 3 divides a + 1, b + 1 have a cover but if 3 divides a + 2, b + 2, then $\mathcal{AR}_{a,b}$ does not have a tiling. We show that if such an Aztec rectangle has exactly one defect, then it can be covered with trominoes.

Theorem 10. There exists a cover for $\mathcal{AR}_{a,b}$ with a, b of the form 3k-2 having one defect.

Proof. To tile $\mathcal{AR}_{a,b}$ with one defect we use a construct which we call a *fringe* appearing in Figure 8(a). It is easy to check that if a fringe has exactly one defect, then it can be covered with trominoes.

To construct a tiling for $\mathcal{AR}_{a,b}$ with one defect we place a fringe in a way that includes the defect and the left and right ends of the fringe touches the boundaries of the Aztec rectangle as in Figure 8(b). Then we use the tiling pattern of Figure 8(b) where we put stairs above and below the fringe.

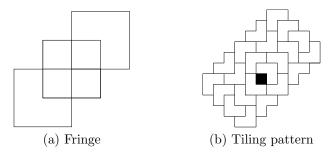


Figure 8: Tiling of $\mathcal{AR}_{a,b}$ with one defect. A *fringe* can be composed of any number of order 1 Aztec diamonds AD(1) joined by their upper right and lower left cells. A *reversed fringe* is obtained by joining order 1 Aztec diamonds by their upper left and lower right cells.

Corollary 11. For any positive integer k, the Aztec diamond AD(3k - 2) with one defect has a cover.

We can consider many different classes of defects, and it can be observed that some of these classes have easy tilings. As an example, we have in Figure 9(a) an Aztec rectangle with four defects on its corners. A tiling of this region is shown in Figure 9(b). In the combinatorics literature, tilings of regions with defects of several kinds for Aztec rectangle have been studied (see [11] for the most general class of boundary defects).

Remark 12. Similar defects can be studied for Aztec diamonds as well. In fact, we can delete all cells in a fringe and obtain a tiling.

Even though the proof of Theorem 10 gives an $O(b^2)$ time algorithm for finding a cover for $\mathcal{AR}_{a,b}$ with one defect, in general, however, it is computationally hard to determine if $\mathcal{AR}_{a,b}$ with an unknown number of defects has a cover.

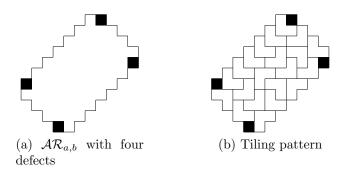


Figure 9: Tiling of $\mathcal{AR}_{a,b}$ with four defects.

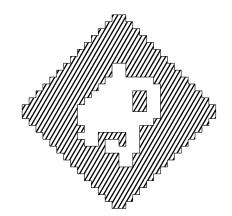


Figure 10: Tiling an Aztec Rectangle with arbitrary defects.

Theorem 13. It is NP-complete to decide whether AD(n) with an unbounded number of defects has a cover.

Proof Sketch. The reduction is from tiling an arbitrary region R' with defects. The idea is to embed R' into AD(n) for some sufficiently large n and insert defects in AD(n) in a way that surrounds R' (see Figure 10).

Corollary 14. It is NP-complete to decide if $\mathcal{AR}_{a,b}$ with an unbounded number of defects has a cover.

4. Tiling with 180-Trominoes

In this section we study tilings of arbitrary regions using only 180-trominoes. With no loss of generality, we will only consider right-oriented 180-trominoes.

4.1. Hardness

It is easy to see that even when restricted to 180-trominoes, deciding the existence of a tiling of an arbitrary region is still hard.

Theorem 15. 180-TROMINO is NP-complete.

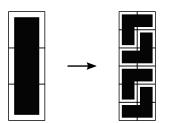


Figure 11: I-Tromino to L-Tromino transformation using 180-Trominoes.

Proof. The proof uses the same gadgets for the reduction for I-Trominoes from the 1-in-3 Graph Orientation Problem of Horiyama et al. [6]. Take any gadget of Horiyama et al. [6] and partition each cell into 4 new cells. Thus, each I-tromino is transformed in a new 2×6 or 6×2 region (depending on the orientation of the I-tromino) which can be covered with four 180-trominoes as in Fig 11. If a gadget is covered with I-trominoes, then the same gadget, after partitioning each cell into four new cells, can also be covered with 180-trominoes. To see the other direction of this implication, we exhaustively examined all possible ways to cover each 4-cell-divided gadget with L-trominoes. Figures 12, 13 and 14 show this.

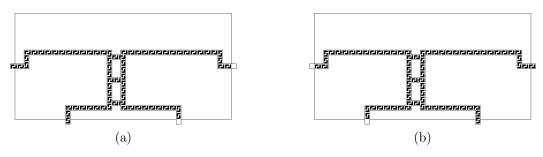


Figure 12: Tiling of the duplicator gadget.

Remark 16. Theorem 15 also implies that the *Triangular Trihex Tiling Problem* of Conway and Lagarias [3] (see Figure 15) is NP-complete (see Figure 16).

It is natural to think along these lines about tiling the Aztec rectangle with 180-trominoes. However, we show that it is impossible.

Theorem 17. $\mathcal{AR}_{a,b}$ does not have a 180-cover.

Proof. Consider the southwestern side of any Aztec rectangle as in Figure 17 and pick any one of the marked cells, say the cell at coordinate (c, d). There are only two ways to cover that cell with a right-oriented tromino. With one tromino we can cover the cells with coordinates (c, d), (c, d+1) and (c+1, d+1), whereas with the other tromino we can cover the cells (c, d), (c+1, d) and (c+1, d+1). In either case the cells at (c, d) and (c+1, d+1) are always covered, and depending on which tromino is chosen either the cell at (c, d+1) or

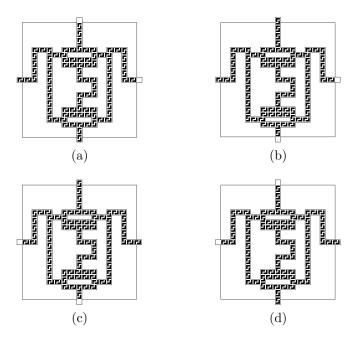


Figure 13: Tiling of the cross gadget.

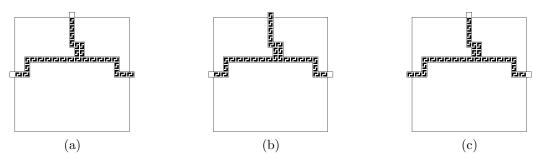


Figure 14: Tiling of the clause gadget.

 $\bigcirc \bigcirc \bigcirc \bigcirc$

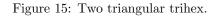


Figure 16: Transformation from triangular trihex to 180-tromino.

(c+1, d) is covered. Therefore, if we cover the entire bottom-left side of an Aztec rectangle, there will always be a cell at (c, d+1) or (c+1, d) that cannot be covered. Note that any

Page 11

reversed fringe that is on top of the bottom-left side of any Aztec rectangle can be covered with 180-trominoes if it has one defect. $\hfill \Box$

Corollary 18. AD(n) does not have a 180-cover.

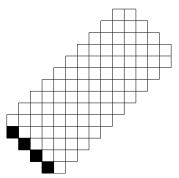


Figure 17: Covering of an Aztec rectangle with right-oriented trominoes.

4.2. Efficient Tilings

In this subsection we identify a sufficient condition for a region to have an efficient algorithm that decides the existence of a 180-cover.

Theorem 19. If a region R does not contain any of the forbidden polyominoes of Figure 18 as a subregion, then there exists a polynomial-time algorithm that decides whether R has a 180-cover.

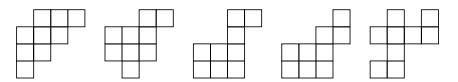


Figure 18: Forbidden polyominoes. All 180° rotations, reflections and shear transformations are also forbidden polyominoes.

A natural and practical application of Theorem 19 is in determining if a region does not contain as a subregion any of the forbidden polyominoes, and then, run a polynomial-time algorithm to find a 180-cover. Since the number of forbidden polyominoes is constant, we can check for their non-existence in linear-time. Also, a more theoretical application of Theorem 19 is that it could serve as a stepping-stone towards a characterization of regions admitting polynomial-time algorithms.

For the remainder of this subsection we present a proof of Theorem 19. Remember that, with no loss of generality, we only consider right-oriented trominoes. Given a region R we construct a graph G_R , which we call the *region graph* of R, as follows. For each cell (a, b)that is not a defect there is a vertex v_{ab} . There is an edge for each pair of adjacent cells



Figure 19: Example of a region graph construction.

and for each pair v_{ab} and $v_{(a+1)(b+1)}$. Note that this reduction is one-to-one. We present an example in Figure 19.

From the region graph G_R we construct a new graph I_R which we call an *intersection* graph as follows. For each triangle in G_R there is a vertex t and there is an edge between vertices t_i and t_j if the corresponding triangles share a vertex in G_R ; for example, the intersection graph of Figure 19 is a triangle, because all triangles in the region graph share at least one vertex.

Lemma 20. For any region R with a fixed number of defects, the maximum number of 180-trominoes that fit in R equals the size of a maximum independent set in I_R .

Proof. Let k be the maximum number of tiles that fit in R and let S be a maximum independent set in the intersection graph I_R . We claim that |S| = k.

Each triangle in the region graph G_R correspond to a position where a 180-tile can fit. If k is the maximum number tiles that can fit in R, then there exists a set of k triangles in G_R , denoted T, that do not share any common vertex. Each triangle in T corresponds to a vertex in I_R and since none of the triangles in T share a common vertex, T defines an independent set in I_R and $k \leq |S|$.

To prove that |S| = k suppose by contradiction that T is not a maximum independent set of I_R , that is, k < |S|. Since S is an independent set in I_R , there are |S| triangles in G_R that do not share a common vertex. Thus, we can fit |S| 180-trominoes in R, which is a contradiction because k < |S|.

The idea for a proof of Theorem 19 is to construct a polynomial time algorithm that decides the existence of a 180-cover by deciding if a maximum independent set in I_R equals the number of cells of R divided by 3, which agrees with the number of trominoes covering R. Deciding the existence of a maximum independent set of a given size is a well-known NP-complete problem, nevertheless, it is known from the works of Minty [8], Sbihi [12] and Nakamura and Tamura [10] that for claw-free graphs⁴ finding independent sets can be done in polynomial time. Hence, if I_R is claw-free, then we can use a polynomial time algorithm for finding independent sets to decide the existence of a 180-cover. If I_R has a claw, however, each claw will give one of the forbidden polynomiales.

In Lemma 21 below we show that 180-TROMINO is polynomial time reducible to deciding independent sets, which allow us to construct algorithms for 180-TROMINO using

⁴A graph is *claw-free* if it does not have $K_{1,3}$ (a claw) as an induced subgraph.

known algorithms for deciding independent sets. Then in Lemma 22 we show that if I_R has a claw, then that claw corresponds to a forbidden polyomino in the region R.

Lemma 21. There is a many-one polynomial-time reduction from 180-TROMINO to the problem of deciding existence of an independent set of a given size.

Proof. First the reduction constructs the region graph G_R and the intersection graph I_R . If the size of the largest independent set equals the number of cells of R divided by 3, then output "yes" because R has a 180-cover; otherwise output "no" because R does not have a 180-cover.

Suppose R has a 180-cover. If n is the number of cells in R, then the number of tiles in the 180-cover is n/3. By Lemma 20, the largest independent set in I_R equals n/3.

Now suppose R does not have a 180-cover. If n is the number of cells in R, then n/3 is not equal the maximum number of tiles that can fit in R. Thus, by Lemma 20, it holds that n/3 is not equal the size of the largest independent set in I_R .

Lemma 22. If I_R has a claw, then R has at least one forbidden polyomino.

Proof. For any claw in I_R there is a vertex of degree 3 and three vertices of degree 1, and each vertex in I_R corresponds to a triangle in the region graph G_R . We refer to the triangle that corresponds to the degree 3 vertex as the *central triangle* and each degree 1 triangle is called an *adjacent triangle*. Thus, to obtain all forbidden polyominoes, we look at all posible ways to connect (by the vertices) each adjacent triangle to the central triangle in such a way that each adjacent triangle only connects to the central triangle in a single vertex and it is not connected to any other adjacent triangle; otherwise, if an adjacent triangle connects with two vertices of the central triangle or any two adjacent vertices connects with one another, then the induced graph does not corresponds to a claw. In Figure 20 we show two examples on how to obtain a polyomino from another by a shear transformation. By exhaustively enumerating all possibilities as done in Figure 20, we can extract all polyominoes that correspond to claws in I_R . We partition this set of polyominoes in five equivalence classes, where two polyominoes are in the same class if and only if one can be obtained from the other by a 180° rotation, a reflection or shear transformation. All of these equivalence classes can be seen in Figure 21.

Lemmas 21 and 22 complete the proof of Theorem 19.

5. I-Trominoes vs L-Trominoes

In Section 4 we saw that any gadget of Horiyama *et al.* [6] can be covered with Itrominoes if and only if the same gadget, after partitioning each cell into four new cells, can be covered with 180-trominoes. In general, if R is any region and R^{\boxplus} is the region R where each cell is partitioned into four cells, we have that if R can be covered with I-trominoes, then R^{\boxplus} can be covered with 180-trominoes. We do not know, however, if the other way of this implication holds in the general case. The following theorem partly answers this open problem.

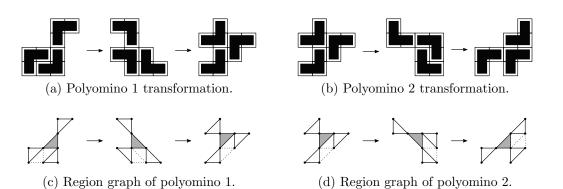


Figure 20: Shear transformation of two polyominoes. The central triangle is painted light gray in each example. Each arrow \rightarrow represents a shear transformation.

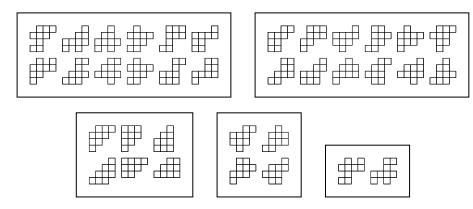


Figure 21: All possible subregions that generate a claw in I_R with their corresponding forbidden polyomino. Any two polyominoes inside a rectangle can be obtained from one to the other by a 180° rotation, a reflection or shear transformation.

Theorem 23. Let R be a connected region of size n. The region R^{\boxplus} has an L-Tromino cover if and only if 3 divides n.

It is clear that if R^{\boxplus} has an L-Tromino cover, then 3 divides n. We prove the other part in the remainder of this section.

A planar dual graph⁵ of a region R is a graph where for each cell (a, b) that is not a defect there is a vertex v_{ab} in G and there is an edge for each pair of adjacent cells. The difference between a planar dual graph defined here and the region graph of Section 4 is that a region graph is a planar dual graph with the addition that there is an edge between each pair of vertices v_{ab} and $v_{(a+1)(b+1)}$.

Definition 24. Let G = (V, E) be a connected graph with *n* vertices and *n* a multiple of 3. We say that *G* is *detachable* if there exists a cut *C* that partitions *G* in two connected

 $^{^{5}}$ Please note that this is an abuse of the term *dual graph* used in graph theory. The practise is, however, standard in combinatorics of tilings.

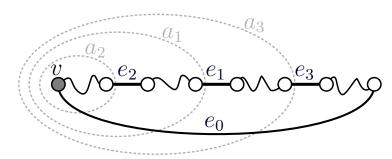


Figure 22: Cycle of the graph with sizes a_1, a_2 and a_3 whose corresponding cuts are indicated by the dashed lines. Thus $T_{(0,2)}$ is the tree inside the dashed line with label $a_2, T_{(0,1)}$ is the tree inside the dashed line with label a_1 and $T_{(0,3)}$ is the tree inside the dashed line with label a_3 . From the figure it is easy to see that, for example, if we cut e_2 and e_1 , then $\overline{T}_{(2,1)} = |a_2 - a_1|$ and $|T_{(2,1)}| = n - |a_2 - a_1|$ where the vertex v is in $T_{(2,1)}$.

subgraphs of size n_1 and n_2 such that 3 divides n_1 and 3 divides n_2 . We also say that C detaches G.

Definition 25. A region R is *detachable* if its planar dual graph is detachable.

A very simple fact is that if R is a region of size n, then a planar dual graph of R^{\boxplus} has at least 2n - 1 cycles of size 4. In order to construct a tiling for R^{\boxplus} we use Lemmas 27 and 29 given below. But first, we introduce a technical lemma that helps in the proof of Lemma 27.

Lemma 26. Let $k \ge 3$ be a positive integer and G be any connected graph of size a multiple of k that contains exactly one cycle of length at least least k + 1. Then there exists a cut of edges from the cycle that partitions G in two trees whose sizes are both multiples of k.

Proof. Suppose for the sake of contradiction that any cut of edges in the cycle of G yields two trees: one of size n_1 and another of size n_2 , where n_1 or n_2 is not a multiple of k.

Let n be the number of vertices in G and let e_0, e_1, \ldots, e_k be the k + 1 edges of the only cycle of G, where n is a multiple of k. Also fix a vertex $v \in e_0$. It is clear that cutting any two of these edges will partition G in two trees.

Let $T_{(i,j)}$ be the tree obtained from cutting edges e_i and e_j such that v is a vertex of $T_{(i,j)}$ and let $\overline{T}_{(i,j)}$ denote the other tree, each of size $|T_{(i,j)}|$ and $|\overline{T}_{(i,j)}|$ respectively. Let a_1, a_2, \dots, a_k be a sequence of k integers where a_i is the size of the tree $T_{(0,i)}$, i.e., $a_i = |T_{(0,i)}|$. Note that by cutting any pair of edges $\{e_i, e_j\}$, where i, j > 0, the size of the trees $T_{(i,j)}$ and $\overline{T}_{(i,j)}$ are $|T_{(i,j)}| = n - |a_i - a_j|$ and $|\overline{T}_{(i,j)}| = |a_i - a_j|$, respectively⁶. In Figure 22 we present a pictorial explanation of how to obtain the values of $|T_{(i,j)}|$ and $|\overline{T}_{(i,j)}|$.

The sequence a_1, \ldots, a_k always satisfies one of two cases: (i) the values of a_i modulo k are all different, or (ii) there exists at least one congruent pair $\{a_i, a_j\}$ modulo k, *i.e.*, $a_i \equiv a_j \pmod{k}$ where $i \neq j$. If they are all different, there is some a_i that is congruent

⁶Here $|a_i - a_j|$ denotes absolute value.

to 0 modulo k. By cutting the pair of edges $\{e_0, e_i\}$ we have $|T_{(0,j)}| = a_i \equiv 0 \pmod{k}$ and $|\overline{T}_{(0,j)}| = n - a_i \equiv 0 \pmod{k}$, which is a contradiction. If we have a congruent pair $\{a_i, a_j\}$, then if we cut the pair of edges $\{e_i, e_j\}$ we have that $|T_{(i,j)}| = |a_i - a_j| \equiv 0 \pmod{k}$ and $|\overline{T}_{(i,j)}| = n - |a_i - a_j| \equiv 0 \pmod{k}$, which is again a contradiction. Therefore, we conclude that there is a cut where n_1 and n_2 are both multiples of k.

Lemma 27. Let G be any connected graph of size n with n a multiple of 3. If G contains a cycle of size at least 4, then G is detachable.

Proof. Suppose that G has at least one cycle. The following procedure finds a cut that detaches G.

- 1. $C \leftarrow \{\}$.
- 2. Repeat until exactly one cycle remains in G.
 - (a) Pick any cycle X in G.
 - (b) Pick any edge e in X.
 - (c) Delete e from G.
 - (d) Add e to C.
- 3. From the last cycle in G select two edges e_1 and e_2 such that G is partitioned in two connected components G_1 and G_2 each of size a multiple of 3.
- 4. Add e_1 and e_2 to C.
- 5. Add edges from C to G_1 and G_2 in such a way that G_1 and G_2 become induced subgraphs of G. All edges that remain in C define a cut that detaches G in G_1 and G_2 .

The procedure presented above clearly terminates because at each iteration the number of cycles is decreased in one. At the end of Step 2, G contains exactly one cycle. We need to show that in Step 3, there is a cut that partitions G in two connected components each of size a multiple of 3. Indeed, at the end of Step 3 and by letting k = 3 in Lemma 26, there exist two edges e_1 and e_2 that partitions G in two trees each of size a multiple of 3.

Finally, in Step 5, since G_1 and G_2 are induced subgraphs of G and there are no edges between G_1 and G_2 , the set C defines a cut of G.

Corollary 28. For any planar dual graph G of a region R, if G is not detachable, then G is a tree.

Proof. This corollary follows immediately from Lemma 27 by observing that all cycles in a planar dual graph G of a region R are of size at least 4.

Lemma 29. Let R be a connected region of size n with n a multiple of 3. If R is not detachable, then R^{H} has a cover.

Proof. Let R be a connected region of size n, with n a multiple of 3, that is not detachable. By Corollary 28, the planar dual graph G of R is a tree.

There are four types of vertices in G, leaves (degree 1), trunks (degree 2), forks (degree 3), and crosses (degree 4). In order to construct a cover for R^{\boxplus} , we will present a tiling for each type of vertex and then show how to assemble all the parts.

The idea for constructing a tiling is to assign a "tag" to each cell of R and its corresponding vertex of G that will help in constructing the entire cover for R^{\boxplus} . In what follows we show how to assign theses tags and later how to use them to construct a cover.

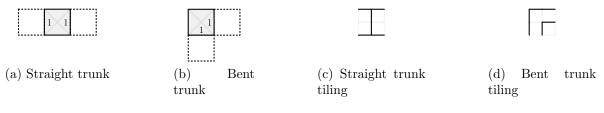
First we consider a leaf, say ℓ . Since *n* is a multiple of 3, if we delete ℓ from *G*, the size of the resulting graph equals 2 modulo 3. We use the size of the resulting graph modulo 3 as a tag for ℓ . See Figure 23(a). In the figure we assumed that the cell corresponding to ℓ is attached to the region *R* on its right side. The general rule is that a tag is assigned to the side of the cell that is connected to *R*

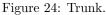
For a leaf we use a tiling pattern of a single tromino as shown in Figure 23(b). The remaining cell in the lower right corner of Figure 23 will be covered after assembling the leaf with another vertex. A reflected or rotated leaf uses a reflected or rotated tromino tiling pattern, respectively.



Figure 23: Leaf

Now we consider a trunk. Here we have two cases, a straight trunk and a bent trunk, see Figures 24(a) and 24(b). We add the tags 1 and 1 to the sides of a trunk because that is the size modulo 3 of both resulting graphs after deleting the trunk. The tiling pattern for both types of trunks is presented in Figures 24(c) and 24(d). In Figure 24(a) note that there are four different ways to place a tromino, however, we use this tiling pattern in a way to enforce that any two trominoes placed on a straight trunk must have two of its cells over the straight trunk. This way, depending on how a straight trunk is connected to the region a correct tiling can be chosen.





Before proceeding to the next type of cell, we show how to use the information of the tags to construct a tiling for the type of cells introduced so far. In Figure 25 we present a tiling example of a region with two leafs and one trunk. To construct a tiling we always join a 1 tag with a 2 tag. Note that in Figure 25(c) in order to attach the lower leaf to the trunk, the tiling pattern of Figure 23 had to be reflected and then rotated.

In a fork there are two cases to consider depending on how a trunk is connected to the region, see Figure 26. The tags again are assigned depending on the sizes modulo 3 of the graphs that result after deleting the fork. The tags assignment produces two types of forks

Page 18

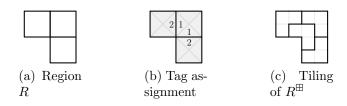


Figure 25: Tiling example of a region with two leafs and one trunk.

called a 2-2-1 fork and a 2-1-2 fork. Note that these tags are the same for the rotated and reflected variants of a fork. Figures 26(c,d) present the tiling patterns.


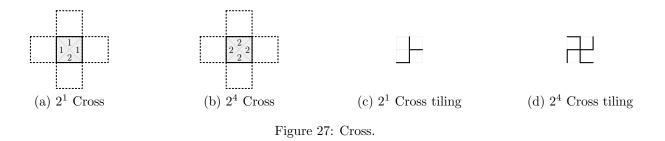


Figure 26: Fork.

Finally, we consider a cross which has two cases as shown in Figure 27. As in previous cases, the tiling patterns work for the reflected and rotated versions of the trominoes.



The general rule for constructing a tiling is thus to use the patterns presented above and joining them by their opposing tags and the use of rotations and reflections of the pattern.

Note that since R is not detachable, its planar dual graph is a tree. This implies that certain cells are connected to other cells only in certain ways. For example, the bent trunk of Figure 24(b) cannot be adjacent to the the fork of Figure 26 even though they have opposing tags. That is because if they were connected in that way, then R would have a cycle in its dual planar graph. They can, however, be connected in other ways.

To finish the proof of Theorem 23, take any region R and apply the following procedure to decompose R into a set of non-detachable subregions. Find a cut that detaches R in two subregions R_1 and R_2 ; if any of these subregions R_1 or R_2 are detachable, keep finding cuts that detach them in smaller subregions and so on. Repeat this procedure until all subregions are not detachable. By Lemma 27 it is always possible to decompose R in this way. Let R_1, \ldots, R_k be a collection of subregions of R that are not detachable obtained by the procedure of the preceding paragraph. By Lemma 29 each R_i has a cover. Since each R_i was obtained by decomposing R in detachable parts, we can then join the covers of all subregions to obtain a cover for R. In Figure 28 we present an example of a detachable region with all four types of cells given in the proof of Lemma 29. Note that if the region Ris a tree, then we can find a cut that detaches its dual planar graph using depth-first search.

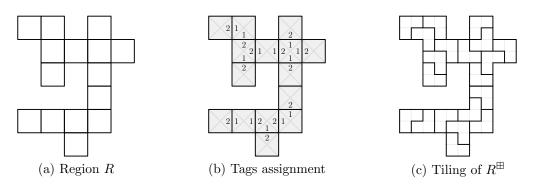


Figure 28: Example of a detachable region R with a tiling for R^{\boxplus} .

The proof of Theorem 23 also gives an efficient algorithm to find covers for any R^{\boxplus} .

6. Concluding Remarks and Open Problems

In this work we studied the computational hardness of tiling arbitrary regions with Ltrominoes. We showed restrictions to the problem that keeps it computationally intractable and identified concrete instances where an efficient tiling exists. In particular we showed that tiling an Aztec rectangle (and hence, Aztec diamond) with defects is still a hard problem, but in the presence of 0 or 1 defects, a tiling is decidable in polynomial time. Furthermore, even if we restrict the problem of tiling an arbitrary region with 180° rotations of L-trominoes it remains intractable. We showed, however, that if the region does not contains a so-called "forbidden polynomio" as a subregion, then the tiling problem is decidable in polynomial time.

We conclude this paper with some open problems that we consider challenging and that we believe will fuel future research in the subject.

1. Hardness of tiling the Aztec rectangle with a given number of defects. In Section 3 we saw that an Aztec rectangle with 0 or 1 defects can be covered with L-trominoes in polynomial time, whereas in general the problem is NP-complete when the Aztec rectangle has an unknown number of defects; with 2 + 3k, for every k, an Aztec rectangle cannot be covered because the number of cells is not divisible by 3. It is open if there exists a polynomial time algorithm for deciding a tiling for an Aztec rectangle with a given number of defects.

n	T(n)
1	0
2	3
3	18
4	0
5	16856
6	2931525
7	0

Table A.1: Values of number of L-tromino tilings of Aztec diamonds.

- 2. *Tiling of orthogonally-convex regions.* In this work we showed several instances where a tiling can be found in polynomial time. In general, it is open if an orthogonally-convex region with no defects can be covered in polynomial time or if it is NP-complete to decide if a tiling exists.
- 3. Enumeration of tromino tilings. We have not considered the problem of enumerating tromino tilings of the regions described in this paper. In general, there are no such formulas known in the literature for the shapes studied so far. However, we leave it as an open problem for future research to enumerate such tilings. (See Appendix A for some discussion.)

Acknowledgements

The authors thank the reviewers and the editor for helpful comments and suggestions.

Appendix A. Enumeration of L-tromino tilings of Aztec diamonds

We have some amount of data for the number of L-tromino tilings of Aztec diamonds (denoted by T(n) for an order *n* Aztec diamond), which we present in Table A.1. As already commented earlier, it is difficult in general to enumerate polyomino tilings of regions on a finite lattice. However, we can give very simple bounds on the number of such tilings.

Theorem 30. If n = 3k for some k > 0, then we have

$$T(n) \ge 4T(n-1) + 4\sum_{l=1}^{k-1}(l-1)T(3l) + \sum_{l=1}^{k-1}(l-4)T(3l-1).$$
(A.1)

Proof. We first notice that any tiling of AD(n) contains all other tilings of AD(m) for 0 < m < n and $m(m + 1) \equiv 0 \pmod{3}$, as subtilings. This is clear from Figure A.29. We further see that AD(n) can be tiled from any tiling of AD(n-1) by appending stairs on two adjacent boundary sides. This is shown in Figure A.30. There are 4 ways to select adjacent sides, which gives the factor of 4 in the first term of the right hand side of (A.1).

Now let us remove all the subtilings from AD(n-1). In doing this, we will see that the way we have constructed Figure A.30 actually interacts with the construction in Figure

Page 21

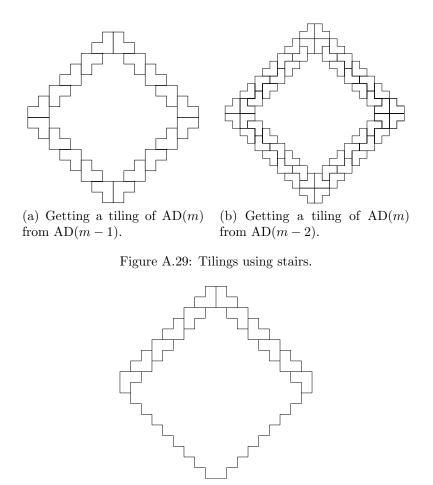


Figure A.30: Getting a tiling of AD(n) from AD(n-1).

A.29 to produce $2k \ 2 \times 6$ rectangles which can each be tiled in 2 different ways, for n = 3k. From here we have the term 4k in the bound for different values of k. So, we have

$$T(n) \ge 4 \left(T(n-1) - \sum_{l=1}^{k-1} T(3l) - 2 \sum_{l=1}^{k-1} T(3l-1) \right)$$

+ $4 \sum_{l=1}^{k-1} lT(3l) + \sum_{l=1}^{k-1} T(3l-1)(l+T(2)).$

This gives us the bound in (A.1).

Remark 31. A similar result will also hold for Aztec Rectangles, but with more parameters as well as increased complexity.

References

- Akagi, J. T., Gaona, C. F., Mendoza, F., Saikia, M. P., Villagra, M., 2019. Hard and easy instances of L-tromino tilings. In: WALCOM: algorithms and computation. Vol. 11355 of Lecture Notes in Comput. Sci. Springer, Cham, pp. 82–95.
 - URL https://doi.org/10.1007/978-3-030-10564-8_7
- [2] Chinn, P., Grimaldi, R., Heubach, S., 2007. Tiling with L's and squares. J. Integer Seq. 10 (2), Article 07.2.8, 17.
- ${
 m URL}\ {
 m https://cs.uwaterloo.ca/journals/JIS/VOL10/{
 m Heubach/heubach40.html}$
- [3] Conway, J. H., Lagarias, J. C., 1990. Tiling with polyominoes and combinatorial group theory. J. Combin. Theory Ser. A 53 (2), 183–208.
 - URL https://doi.org/10.1016/0097-3165(90)90057-4
- [4] Demaine, E. D., Demaine, M. L., 2007. Jigsaw puzzles, edge matching, and polyomino packing: connections and complexity. Graphs Combin. 23 (suppl. 1), 195–208. URL https://doi.org/10.1007/s00373-007-0713-4
- [5] Elkies, N., Kuperberg, G., Larsen, M., Propp, J., 1992. Alternating-sign matrices and domino tilings. I. J. Algebraic Combin. 1 (2), 111–132. URL https://doi.org/10.1023/A:1022420103267
- [6] Horiyama, T., Ito, T., Nakatsuka, K., Suzuki, A., Uehara, R., 2017. Complexity of tiling a polygon with trominoes or bars. Discrete Comput. Geom. 58 (3), 686-704.
 URL https://doi.org/10.1007/s00454-017-9884-9
- Mills, W. H., Robbins, D. P., Rumsey, Jr., H., 1983. Alternating sign matrices and descending plane partitions. J. Combin. Theory Ser. A 34 (3), 340–359.
 URL https://doi.org/10.1016/0097-3165(83)90068-7
- [8] Minty, G. J., 1980. On maximal independent sets of vertices in claw-free graphs. J. Combin. Theory Ser. B 28 (3), 284–304.
- URL https://doi.org/10.1016/0095-8956(80)90074-X
 [9] Moore, C., Robson, J. M., 2001. Hard tiling problems with simple tiles. Discrete Comput. Geom. 26 (4), 573-590.

URL https://doi.org/10.1007/s00454-001-0047-6

- [10] Nakamura, D., Tamura, A., 2001. A revision of Minty's algorithm for finding a maximum weight stable set of a claw-free graph. J. Oper. Res. Soc. Japan 44 (2), 194–204. URL https://doi.org/10.15807/jorsj.44.194
- Saikia, M. P., 2017. Enumeration of domino tilings of an Aztec rectangle with boundary defects. Adv. in Appl. Math. 89, 41-66. URL https://doi.org/10.1016/j.aam.2017.04.002
- [12] Sbihi, N., 1980. Algorithme de recherche d'un stable de cardinalité maximum dans un graphe sans étoile. Discrete Math. 29 (1), 53–76.

URL https://doi.org/10.1016/0012-365X(90)90287-R